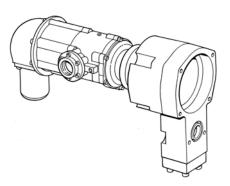


TDI TURBOTWIN Model T100-C



TURBO TWIN™ Model T100-C GAS TURBINE ENGINE AIR STARTERS

• The TDI TURBOTwin Model T100-C turbine powered starter motor is designed for application to Solar Centaur and Taurus gas turbine engines. These Solar industrial engines are widely used for compressor drives, electrical power generation, industrial drives, and marine propulsion. The Model T100-C was designed to replace dual motor starters, both vane and turbine, on Centaur and Taurus engines. The T100-C has a mounting flange and output shaft spline that mates directly with the accessory drive assembly starter mount pad.

APPLICATION VERSATILITY

 The turbine motor used in the model T100-C is the same basic rugged design used in the complete line of *TurboTwin* starters. Properly installed, the *TurboTwin* motor is highly resistant to damage caused by wet or hard contaminated drive air/gas.

CONTAMINATED SUPPLY AIR/GAS

• Installation requires only a starter relay valve (recommend TDI *TURBOVALVE*), and operation within each starter model recommended maximum pressure. The T100-C features modular construction and individual replaceable parts are easily serviced. This provides T100-C users with simple and low cost starter repair or overhaul in the future. The T100-C air starter requires no control lines or electrical wiring for its operation, therefore the unit is ideal for remote start or "black" start conditions or applications.

SIMPLICITY

• The T100-C's efficient twin-turbine motor now delivers more torque using less air/gas than previous starter designs. The T100-C is offered in both standard pressure (12 & 15 nozzles) and low pressure (21 nozzle) versions.

LOW AIR CONSUMPTION

The gear train and bearings are factory grease-packed for the life of the starter, therefore
it requires no maintenance. There are no rubbing parts, so there is no external lubrication
required. Lubricator problems, installation expense, system maintenance, and the messy
and hazardous oil film around the starter exhaust are eliminated.

NO MAINTENANCE DESIGN and ENVIRNOMENTALLY SAFE

TURBOTWIN T100-C starters are constructed from durable, corrosion resistant, and high
quality materials. Major components are made from high strength aluminum or steel
alloy. As with all TURBOTWIN T100 Series starters, there are no plastic parts inside.

HEAVY DUTY CONSTRUCTION

 The T100-C can be used over a wide range of drive pressures from 30 psig (2 BAR) to 200 psig (13.5 BAR). It is suitable for operation on either compressed air or natural gas. The lightweight unit is capable of delivering over 100 HP (75 kW) of cranking power at only 200 psig (13.5 BAR).


BROAD RANGE of OPERATION

6800 Poe Avenue •Dayton, OH 45413 Tel: 937-898-9600 •Fax: 937-898-8431 The high horsepower of the turbine air motor combined with a planetary gear speed reducer results in a very efficient and reliable unit. A pair of axial flow turbines coupled to a planetary gear reduction set powers the *TURBOTWIN* T100-C.

DESCRIPTION OF OPERATION

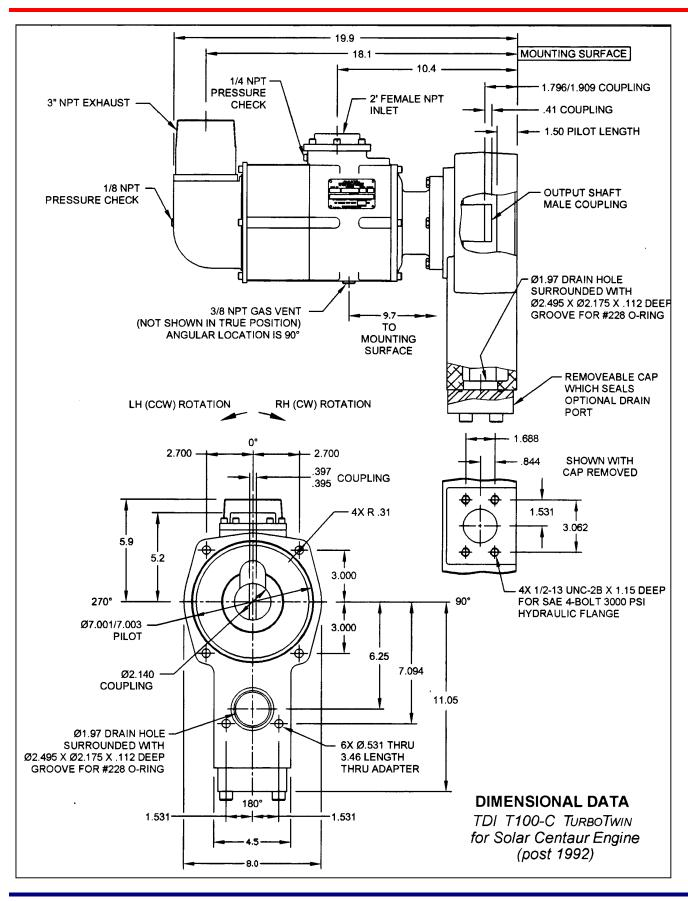
• Tech Development Inc. introduced the first turbine technology for starting industrial engines in 1979. The *TurboTwin* T100-C starters feature an innovative and more reliable turbine motor than anything on the market today. The *TurboTwin* T100-C is the result of TDI's continuing turbine starter design innovations.

DEVELOPMENT HISTORY

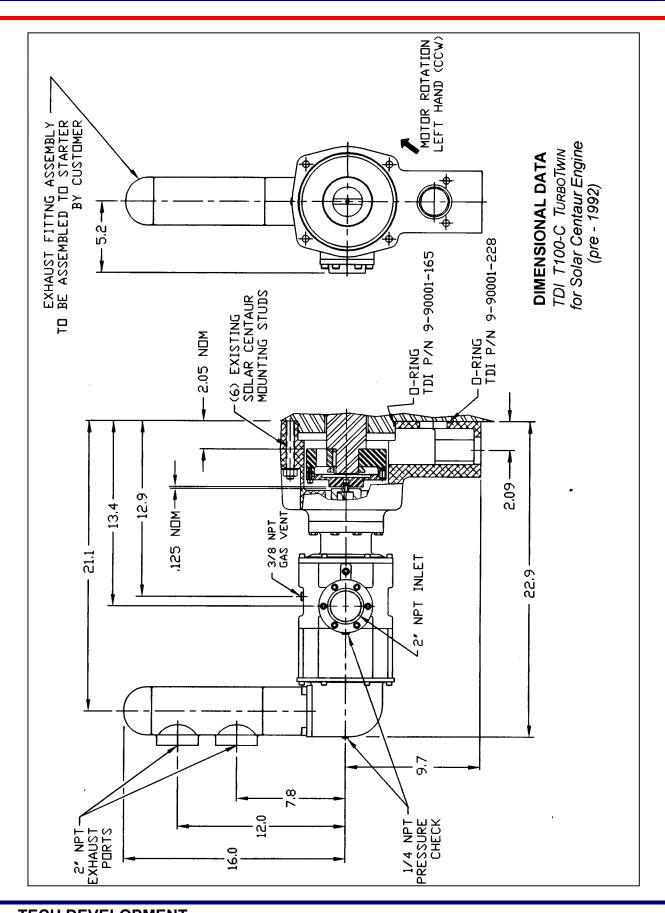




6800 Poe Avenue •Dayton, OH 45413 Tel: 937-898-9600 •Fax: 937-898-8431



6800 Poe Avenue •Dayton, OH 45413 Tel: 937-898-9600 •Fax: 937-898-8431

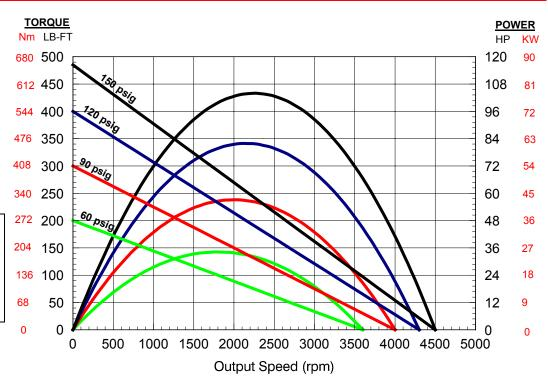


TDI TURBOTWIN T100-C PERFORMANCE CURVES

Model: T115-C 15 Nozzles 70° F Compresse

70° F Compressed Air 9:1 Gear Ratio

INLET FLOW FLOW (Scfm) (Nm3/h) Pressure 60 PSIG 796 1353 90 PSIG 1115 1896 **120 PSIG** 1434 2438 150 PSIG 1754 2982



Model: T121-C 21 Nozzles

70° F Compressed Air

9:1 Gear Ratio

INLET FLOW FLOW
Pressure (Scfm) (Nm3/h)
30 PSIG 620 1054
60 PSIG 1070 2140
90 PSIG 1560 2652

